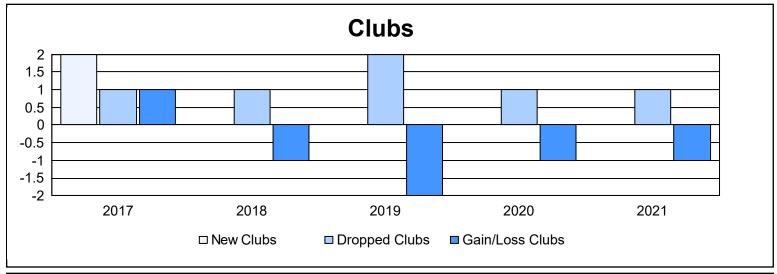
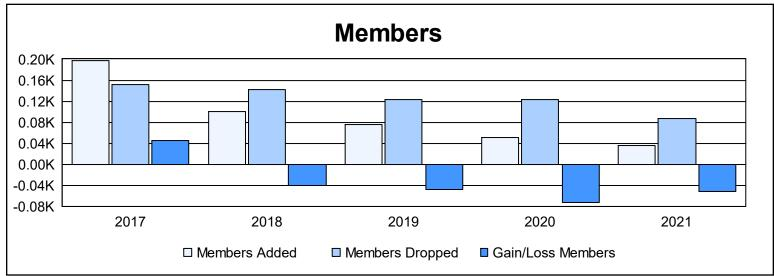
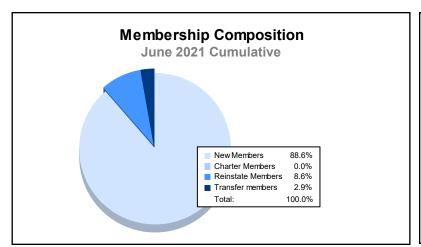
District 33 Y

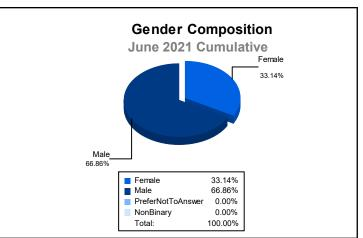
As of June 2021 Cumulative

Year	New Clubs	Dropped Clubs	Gain/ Loss Clubs	New Members	Charter Members	Reinstate Members	Transfer Members	Total Member Added	Total Members Dropped	Gain/ Loss Members
2016-2017	2	1	1	101	68	23	5	197	152	45
2017-2018	0	1	-1	93	2	3	3	101	142	-41
2018-2019	0	2	-2	63	2	8	2	75	123	-48
2019-2020	0	1	-1	48	0	2	0	50	123	-73
2020-2021	0	1	-1	31	0	3	1	35	87	-52
Average	0	1	-1	67	14	8	2	92	125	-34









MBR0065 Page 2 of 2 11/15/2021 2:32:08AM